

Model # 40SM-S

8/11/2016 Page 1 of 12



1675 Locust Street Red Bud, IL 62278 Phone: 618-282-8200 Fax: 618-282-8202

WARRANTY & TERMS

WARRANTY: 5 Year Limited Warranty on Thermoplastic coated elements. Ultra Play guarantees all items for one full year to be free of defects in workmanship or materials when installed and maintained properly. We agree to repair or replace, any items determined to be defective. Items specifically not covered by this warranty include vandalism, man made or natural disasters, lack of maintenance, normal weathering or wear and tear due to public abuse.

Damages or loss in transit is the responsibility of the carrier, whether visible or concealed. It is the responsibility of the recipient to assure that the order is received complete. Before signing the delivery receipt, inspect the shipment immediately and completely. Note any damages or shortages on the bill of lading. Damage reports must be filed within 10 days. Ultra Play is NOT responsible for damages or loss in transit. Title to all goods passes to the customer at the time of shipment. Ultra Play will assist in filing claims if the freight arrangements were made by Ultra Play at your request.

CANCELLATIONS AND RETURNS: Cancellations are only accepted with approval of Ultra Play. No merchandise shall be returned without a Return Goods Authorization number which is issued by customer service. Any authorized merchandise must be carefully packed and received in saleable condition. A restocking charge of up to 25% will be applied to all returned goods when the error is not the fault of Ultra Play. All returns must be shipped freight prepaid.

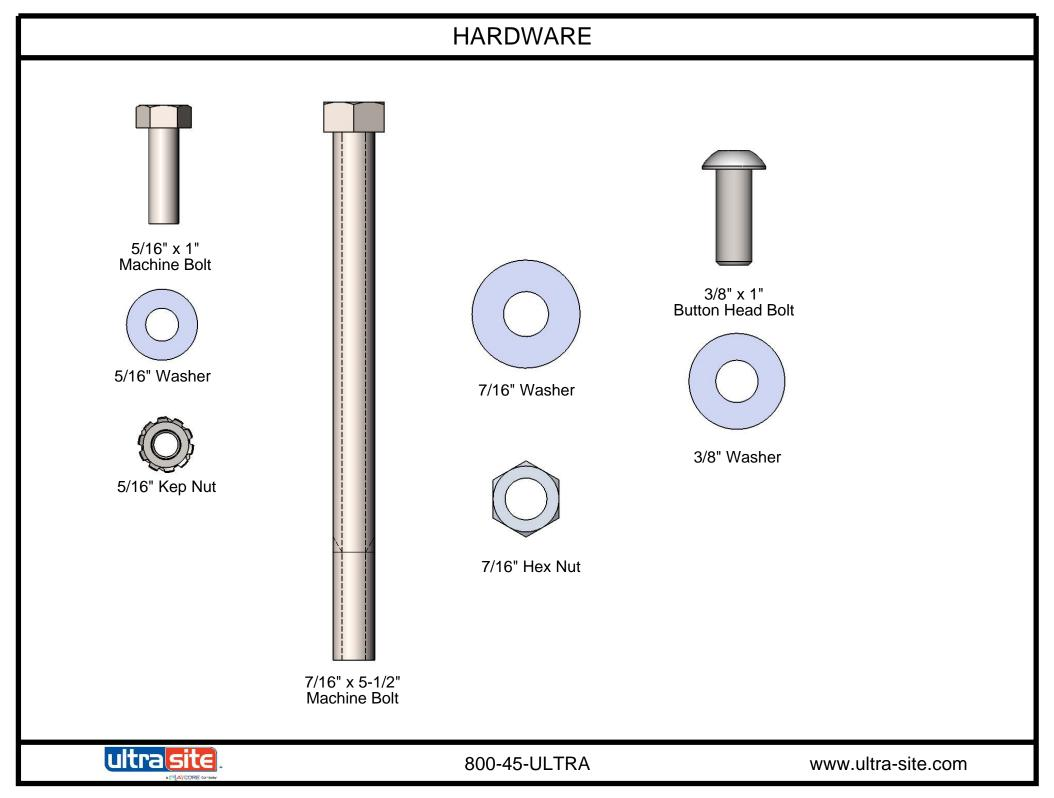
8/11/2016 Page 2 of 12



SAFETY WARNINGS & EQUIPMENT INSPECTION

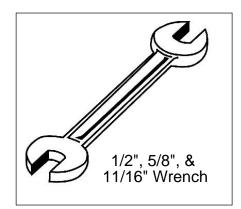
- Owners and installers please note these safety warnings and make use of this checklist on a regular basis.
- Follow installation instructions when erecting equipment.
- Ground surfaces around equipment should be restored as needed. Concrete footings should never be exposed. Surface depth should comply with ASTM and CPSC specifications.
- Check for and repair damage caused by wear or vandalism, a major factor in injury causing situations.
- All protruding bolts should be covered or cut off and finished smooth. Sharp edges on pipes should be capped or removed. Check for bent, broken, or severly worn pipe, and replace.
- All equipment should be free of rust and repainted whenever necessary to deter rusting.
- We provide our customers with layout sheets and installation instructions. Please keep on file the specifications sheet that contains the listing of every part used.
- Never add components not intended for use with this product.
- Regular maintenance is necessary in this and all park and recreational equipment to insure the safety of the user.
- Note: Proper maintenance of equipment requires regular tightening of all bolts, nuts, and setscrews.
- Note: Regular checking of all parts, castings, etc. should be made. If a part is broken or worn, it should be replaced immediatly.
- Check to be sure all fittings are tight and that bars and pipes do not move.
- Replace all worn S-hooks. S-hooks must be completely closed. Failure to close S-hooks can result in serious injury to the user.
 NEVER reuse S-hooks.
- Test for free movement of swing hanger and other moving attached parts.
- Check for worn chains and replace them.
- A soft resilient surface should be placed under all swings extending at least twice the height of the top rail both front and back.

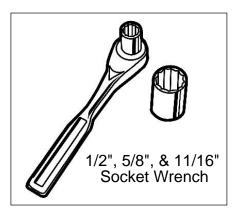
8/11/2016 Page 3 of 12

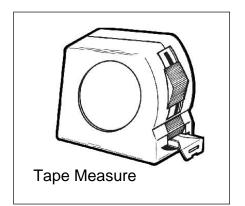


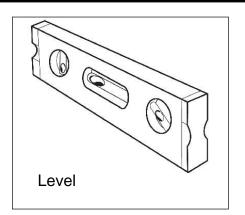
8/11/2016 Page 4 of 12

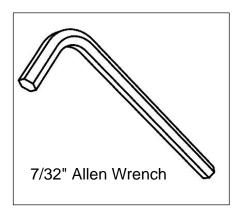
TOOLS REQUIRED











ultra site.

800-45-ULTRA www.ultra-site.com

8/11/2016 Page 5 of 12

ULTRA SITE PRODUCT SPECIFICATIONS

40SM-S KENSINGTON SLAT TABLE W/ 4 SLAT SEATS

Top & Seats: Seat and top slats are fabricated from a ¼" plate. The understructure /attachment plates are fabricated from 7 gauge flat steel plate. Top is additionally supported to the outer frame with 7 gauge flat steel plate. All electrically MIG welded.

Coating: Electrostatic powder coated application oven cured.

Frame: Main support column is 4"x4"x11 gauge pre-galvanized structural steel tubing. Arms are fabricated from 2-7/8" O.D. x 12 gauge pre-galvanized structural steel tubing welded to 1/4" precision punched plates for attachment to the main column and 2"x2"x3/16" structural steel angle for lateral seat support. Seat attachment points are 10 gauge precision punched tabs. Table top attachment structure is fabricated from ¼" formed steel. Surface mount plate is 16" x 16" x 1/2" thick. All electrically MIG welded.

Frame Coating: Steel is sandblasted to near white condition. Coated with zinc rich epoxy primer and top coated with electrostatic powdercoat, oven cured.

Hardware: All stainless steel hardware fasteners.

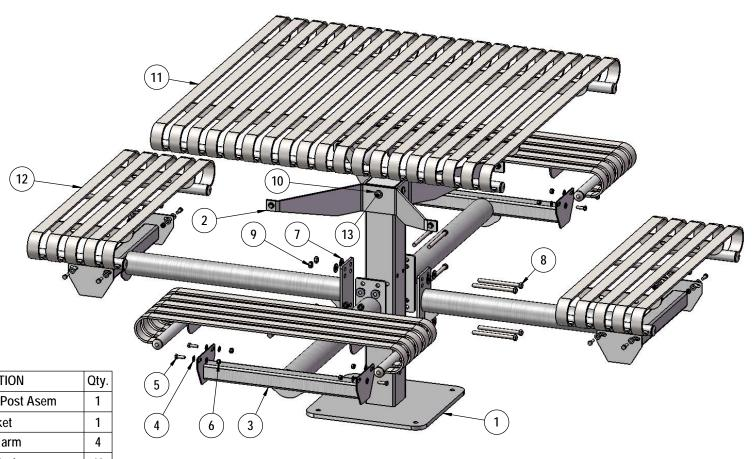
Dimensions: Top is 46" square x 30" high. Seats are 36" long x 12-1/2" wide x 18" high. Outside to outside dimensions of 4 seats table is 77" x 77".



800-45-ULTRA www.ultra-site.com

8/11/2016 Page 6 of 12

COMPONENTS



ITEM NO. PartNo DESCRIPTION 01-01-0521 **Kensington SM Post Asem** P-01-04-0150 H Bracket 2 P-V338-ARM 3 338 vinyl arm 5/16" SS Washer 40 4 33-02-0007 5/16" x 1" Machine Bolt (SS) 20 5 33-05-0029 20 6 5/16" Kep Nut (SS) 33-03-0012 16 7 33-02-0004 7/16" SS Washer 8 33-06-0050 7/16" x 5-1/2" Machine Bolt 33-01-0006 7/16" Hex Nut (SS) 8 9 33-02-0008 3/8" Flat Washer (SS) 10 11 01-01-0520 Kensington 40 series 46" Slat Top 01-01-0516 Kensington 40 series 3' Slat Seat 12 33-06-0052 3/8"-16 x 1" Button Bolt (SS) 13

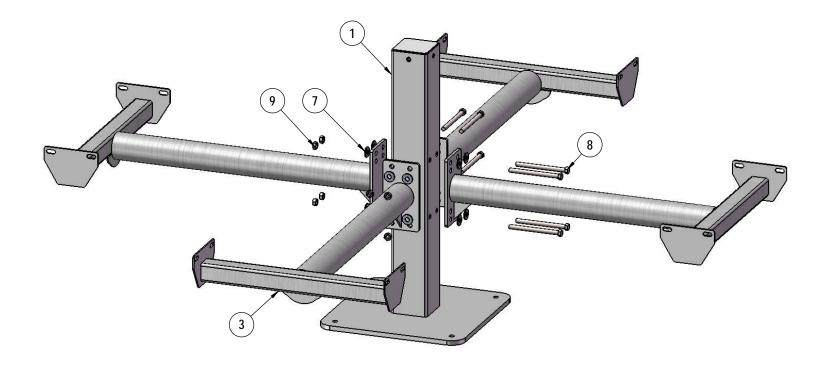
Recommended Surface Mount Hardware: 3/8" x 3" Concrete Expansion Anchor Bolts (Not Included)



800-45-ULTRA

www.ultra-site.com

8/11/2016 Page 7 of 12

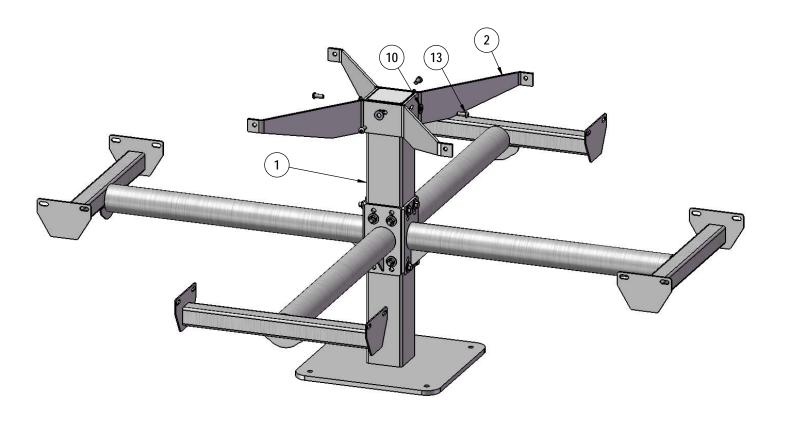


Attach the 338 Arms to the Kensington Post Assembly using the specified hardware.



800-45-ULTRA www.ultra-site.com

8/11/2016 Page 8 of 12

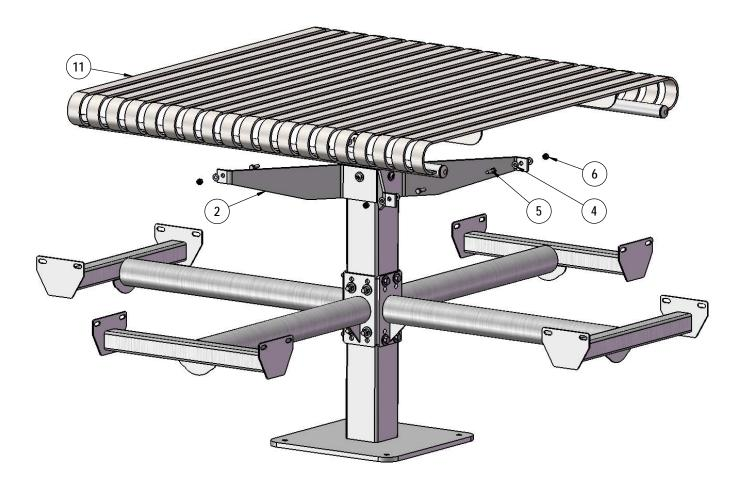


Attach the H Bracket to the Kensington Post Assembly using the specified hardware.



800-45-ULTRA www.ultra-site.com

8/11/2016 Page 9 of 12

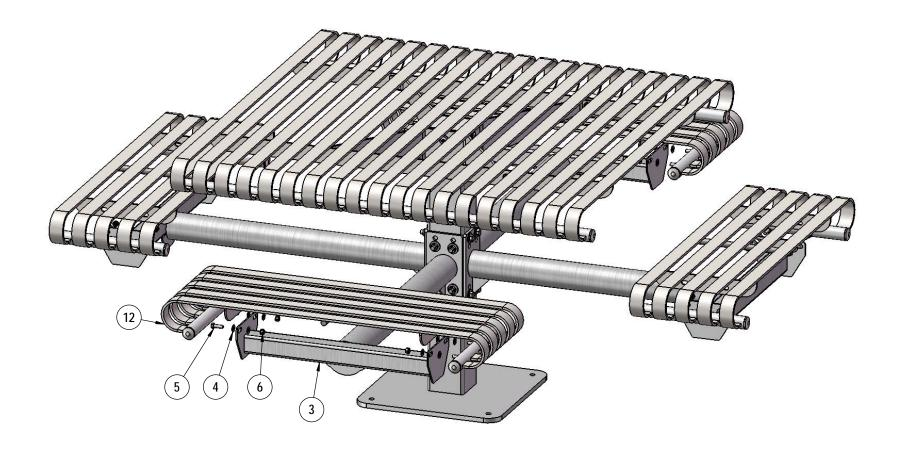


Attach the Kensington 46" Square Table Top to the H Bracket using the specified hardware.



800-45-ULTRA www.ultra-site.com

8/11/2016 Page 10 of 12

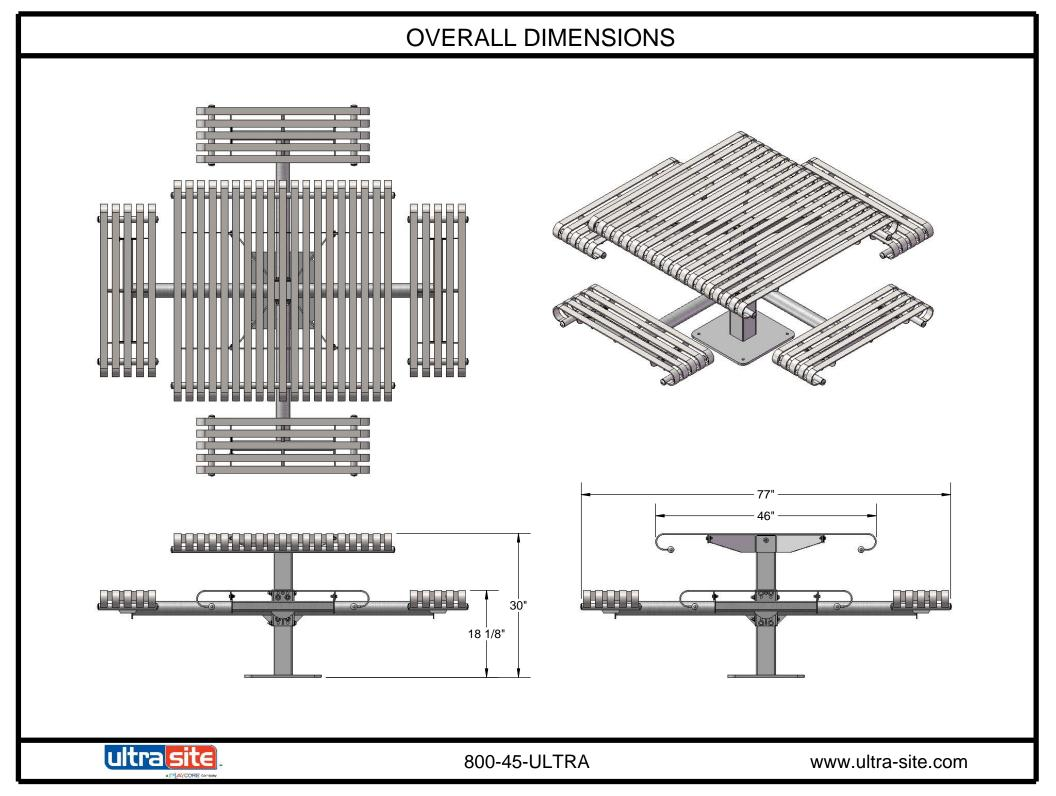


Attach the Kensington 3' Slat Seats to the 338 Arms using the specified hardware.



800-45-ULTRA www.ultra-site.com

8/11/2016 Page 11 of 12



8/11/2016 Page 12 of 12