

Model # 975SM-R8



1675 Locust Street Red Bud, IL 62278 Phone: 618-282-8200 Fax: 618-282-8202

WARRANTY & TERMS

WARRANTY: 5 Year Limited Warranty on Thermoplastic coated elements. Ultra Play guarantees all items for one full year to be free of defects in workmanship or materials when installed and maintained properly. We agree to repair or replace, any items determined to be defective. Items specifically not covered by this warranty include vandalism, man made or natural disasters, lack of maintenance, normal weathering or wear and tear due to public abuse.

Damages or loss in transit is the responsibility of the carrier, whether visible or concealed. It is the responsibility of the recipient to assure that the order is received complete. Before signing the delivery receipt, inspect the shipment immediately and completely. Note any damages or shortages on the bill of lading. Damage reports must be filed within 10 days. Ultra Play is NOT responsible for damages or loss in transit. Title to all goods passes to the customer at the time of shipment. Ultra Play will assist in filing claims if the freight arrangements were made by Ultra Play at your request.

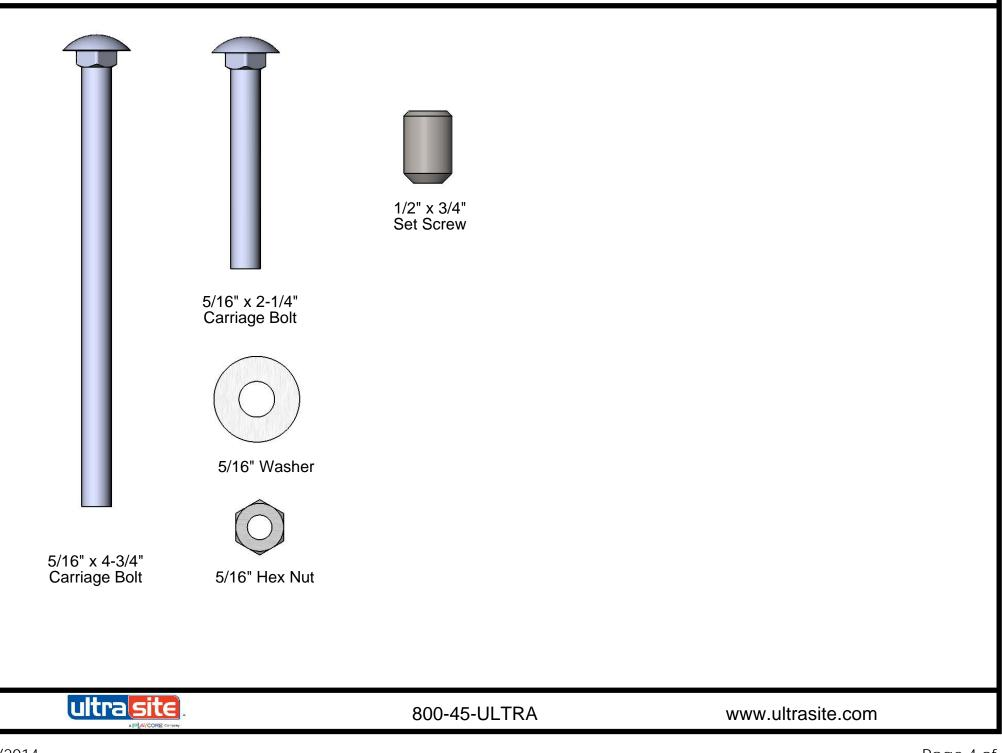
CANCELLATIONS AND RETURNS: Cancellations are only accepted with approval of Ultra Play. No merchandise shall be returned without a Return Goods Authorization number which is issued by customer service. Any authorized merchandise must be carefully packed and received in saleable condition. A restocking charge of up to 25% will be applied to all returned goods when the error is not the fault of Ultra Play. All returns must be shipped freight prepaid.



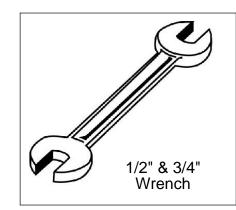
SAFETY WARNINGS & EQUIPMENT INSPECTION

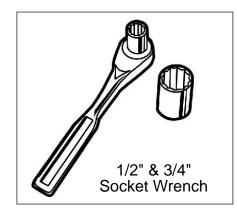
- Owners and installers please note these safety warnings and make use of this checklist on a regular basis.
- Follow installation instructions when erecting equipment.
- Ground surfaces around equipment should be restored as needed. Concrete footings should never be exposed. Surface depth should comply with ASTM and CPSC specifications.
- Check for and repair damage caused by wear or vandalism, a major factor in injury causing situations.
- All protruding bolts should be covered or cut off and finished smooth. Sharp edges on pipes should be capped or removed. Check for bent, broken, or severly worn pipe, and replace.
- All equipment should be free of rust and repainted whenever necessary to deter rusting.
- We provide our customers with layout sheets and installation instructions. Please keep on file the specifications sheet that contains the listing of every part used.
- Never add components not intended for use with this product.
- Regular maintenance is necessary in this and all park and recreational equipment to insure the safety of the user.
- Note: Proper maintenance of equipment requires regular tightening of all bolts, nuts, and setscrews.
- Note: Regular checking of all parts, castings, etc. should be made. If a part is broken or worn, it shoud be replaced immediatly.
- Check to be sure all fittings are tight and that bars and pipes do not move.
- Replace all worn S-hooks. S-hooks must be completely closed. Failure to close S-hooks can result in serious injury to the user. NEVER reuse S-hooks.
- Test for free movement of swing hanger and other moving attached parts.
- Check for worn chains and replace them.
- A soft resilient surface should be placed under all swings extending at least twice the height of the top rail both front and back.

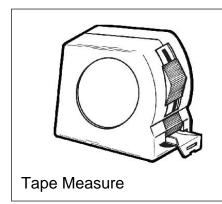
HARDWARE

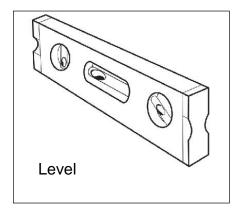


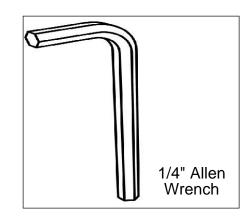
TOOLS REQUIRED













800-45-ULTRA

www.ultrasite.com

ULTRA SITE PRODUCT SPECIFICATIONS

975SM-R8 SURFACE MOUNT CONTOURED BENCH WITH BACK

Seats: Minimum of 96% commingled post-consumer or post-industrial recycled plastic 2x4. With a maximum of 4% due to various additives including color and UV stabilization to obtain desirable properties.

Frame: Legs are 2-3/8" O.D. x 12 gauge pre-galvanized structural steel tubing. Seat support is bent over a mandrel through the bend radius producing a wrinkle free bend. Tube ends are pre-galvanized steel capped. Seat mounting points are 7 gauge x 1-1/2" die stamped steel flat bar. Spreader bars are 2-3/8" O.D. x 12 gauge pre-galvanized structural steel tubing. Surface mount plates are 6" square x 1/4" thick steel plate. All electrically MIG welded.

Frame Coating: Electrostatic powder coated application oven cured.

Hardware: All hardware fasteners are zinc coated.

Dimensions: 8' surface mount bench with back. Seats are 25" wide x 95" long. Seat height is 18-1/4" from the ground to the top of the seat. The overall dimensions are 102-3/4" x 25" x 34".



www.ultrasite.com

COMPONENTS

	DESCRIPTION	QTY	
-	975 Vinyl Surface Mount Leg (LH)	1	
{	975 Vinyl Surface Mount Leg (RH)	1	
	8' recycled spreader tube	2	
	982 Boomerang	4	
B, 3, or 3	2 x 4 Brown Recycled Bench Plank (8'), 2 x 4 Cedar Recycled Bench Plank (8'), 2 x 4 Green Recycled Bench Plank (8'), or 2 x 4 Grey Recycled Bench Plank (8')	8	
	5/16" x 2 1/4" Carriage Bolt (Zinc)	24	Recommended Surface Mount Hardware:
	5/16" x 4 3/4" Carriage Bolt	8	3/8" x 3-1/2" Concrete Expansion Anchor Bolts
	E/16" 7inc Distod Washer	22	(Not Included)

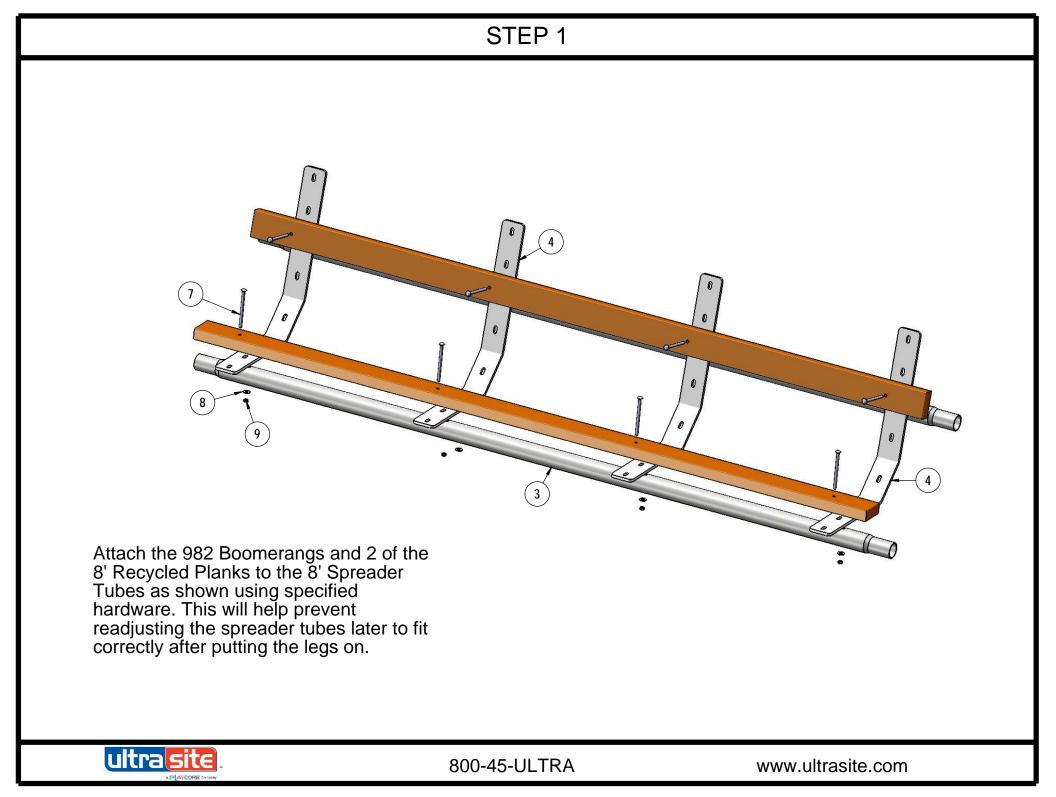
1	P-V975SM-L	975 Vinyl Surface Mount Leg (LH)	1		
2	P-V975SM-R	975 Vinyl Surface Mount Leg (RH)	1		
3	01-01-0313	8' recycled spreader tube	2		
4	01-01-0051	982 Boomerang	4		
5	BRN96-2x4-B, CDR96-2x4-B, GRN96-2x4-B, or GRY96-2x4-B	2 x 4 Brown Recycled Bench Plank (8'), 2 x 4 Cedar Recycled Bench Plank (8'), 2 x 4 Green Recycled Bench Plank (8'), or 2 x 4 Grey Recycled Bench Plank (8')	8		
6	33-06-0006	5/16" x 2 1/4" Carriage Bolt (Zinc)	24		
7	33-06-0081	5/16" x 4 3/4" Carriage Bolt	8		
8	33-02-0001	5/16" Zinc Plated Washer	32		
9	33-01-0001	5/16" Hex Nut (Zinc)	32		
10	33-05-0009	1/2" x 3/4" set screw SS	4		

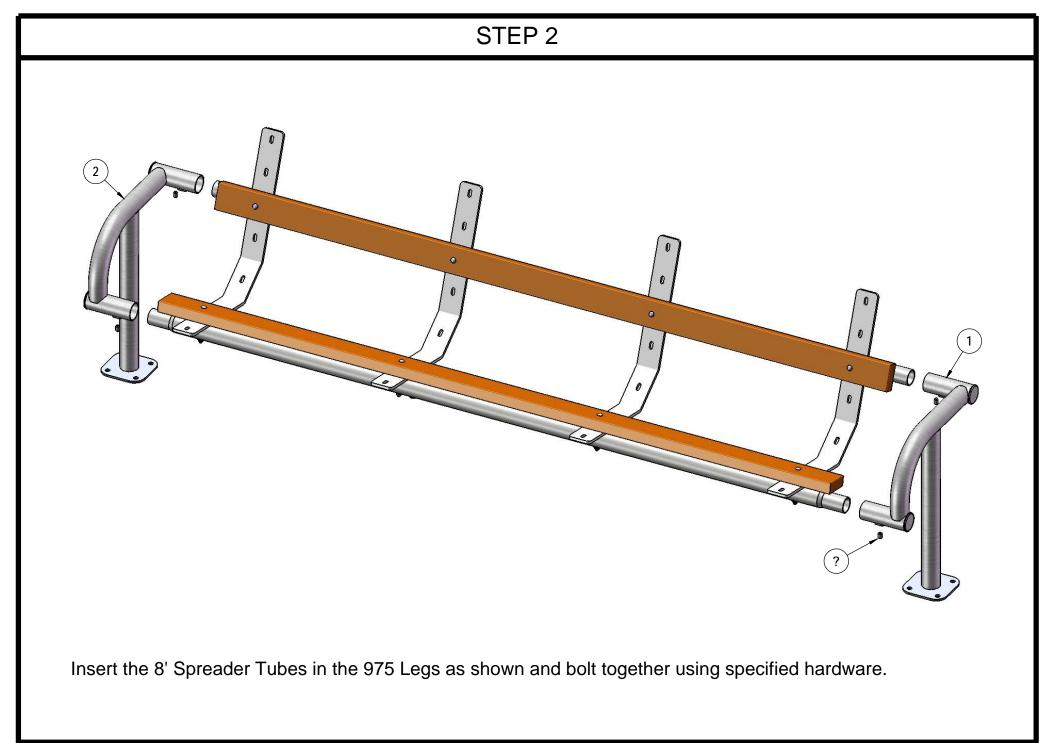
800-45-ULTRA

www.ultrasite.com

ITEM NO.

PartNo

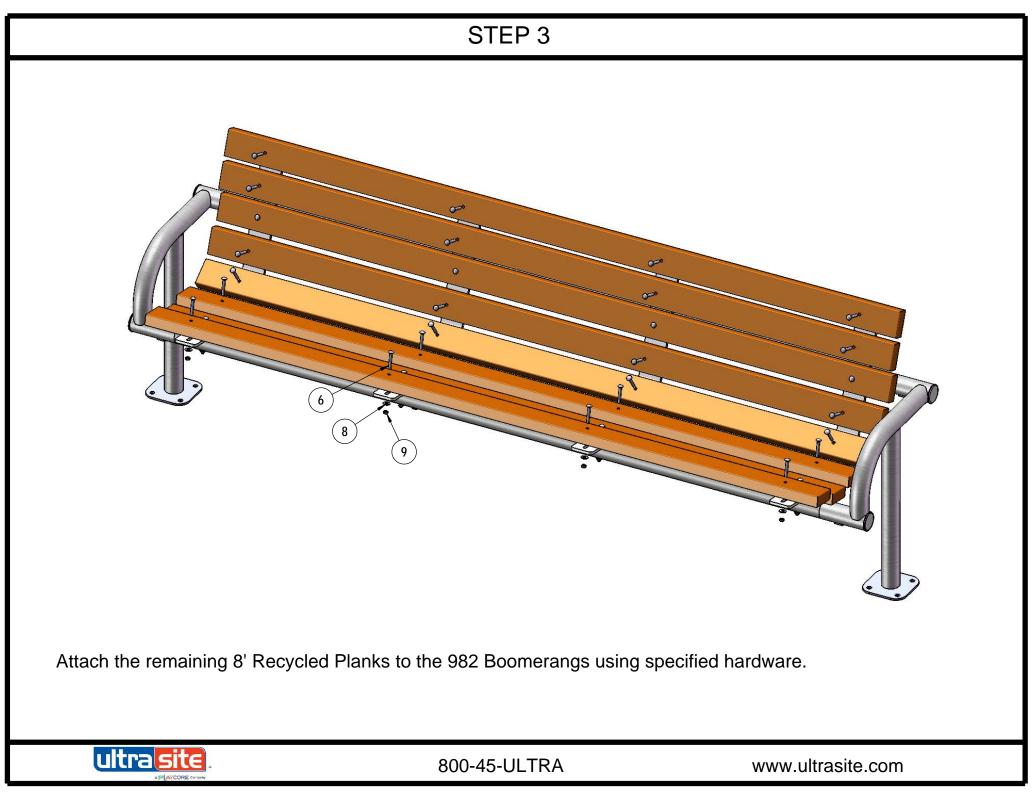






800-45-ULTRA

www.ultrasite.com



1/24/2014

Page 10 of 11

OVERALL DIMENSIONS

