

1/25/2017 Page 1 of 10



1675 Locust Street Red Bud, IL 62278 Phone: 618-282-8200 Fax: 618-282-8202

WARRANTY & TERMS

WARRANTY: 5 Year Limited Warranty on Thermoplastic coated elements. Ultra Play guarantees all items for one full year to be free of defects in workmanship or materials when installed and maintained properly. We agree to repair or replace, any items determined to be defective. Items specifically not covered by this warranty include vandalism, man made or natural disasters, lack of maintenance, normal weathering or wear and tear due to public abuse.

Damages or loss in transit is the responsibility of the carrier, whether visible or concealed. It is the responsibility of the recipient to assure that the order is received complete. Before signing the delivery receipt, inspect the shipment immediately and completely. Note any damages or shortages on the bill of lading. Damage reports must be filed within 5 days. Ultra Play is NOT responsible for damages or loss in transit. Title to all goods passes to the customer at the time of shipment. Ultra Play will assist in filing claims if the freight arrangements were made by Ultra Play at your request.

CANCELLATIONS AND RETURNS: Cancellations are only accepted with approval of Ultra Play. No merchandise shall be returned without a Return Goods Authorization number which is issued by customer service. Any authorized merchandise must be carefully packed and received in saleable condition. A restocking charge of up to 25% will be applied to all returned goods when the error is not the fault of Ultra Play. All returns must be shipped freight prepaid.

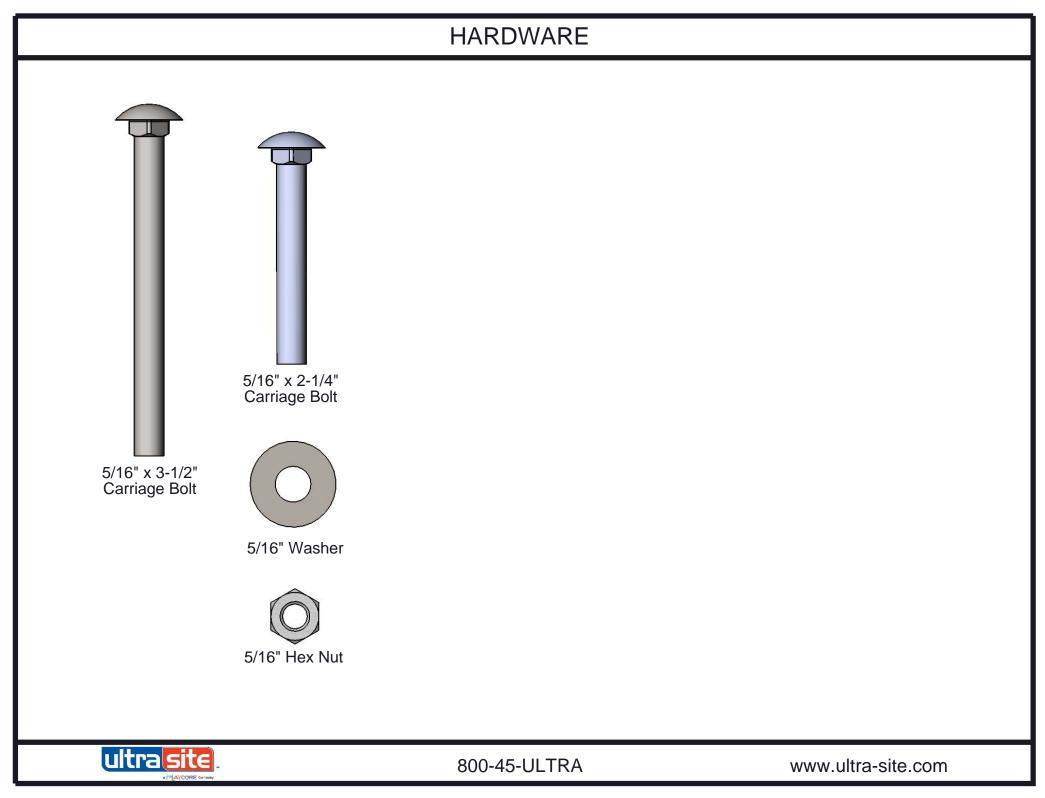
1/25/2017 Page 2 of 10



SAFETY WARNINGS & EQUIPMENT INSPECTION

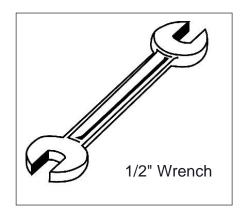
- Owners and installers please note these safety warnings and make use of this checklist on a regular basis.
- Follow installation instructions when erecting equipment.
- Ground surfaces around equipment should be restored as needed. Concrete footings should never be exposed. Surface depth should comply with ASTM and CPSC specifications.
- Check for and repair damage caused by wear or vandalism, a major factor in injury causing situations.
- All protruding bolts should be covered or cut off and finished smooth. Sharp edges on pipes should be capped or removed. Check for bent, broken, or severely worn pipe, and replace.
- All equipment should be free of rust and repainted whenever necessary to deter rusting.
- We provide our customers with layout sheets and installation instructions. Please keep on file the specifications sheet that contains the listing of every part used.
- Never add components not intended for use with this product.
- Regular maintenance is necessary in this and all park and recreational equipment to insure the safety of the user.
- Note: Proper maintenance of equipment requires regular tightening of all bolts, nuts, and setscrews.
- Note: Regular checking of all parts, castings, etc. should be made. If a part is broken or worn, it should be replaced immediately.
- Check to be sure all fittings are tight and that bars and pipes do not move.
- Replace all worn S-hooks. S-hooks must be completely closed. Failure to close S-hooks can result in serious injury to the user.
 NEVER reuse S-hooks.
- Test for free movement of swing hanger and other moving attached parts.
- Check for worn chains and replace them.
- A soft resilient surface should be placed under all swings extending at least twice the height of the top rail both front and back.

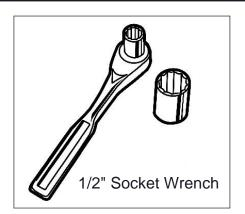
1/25/2017 Page 3 of 10

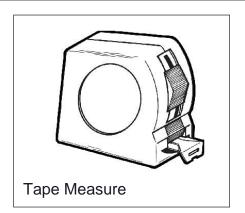


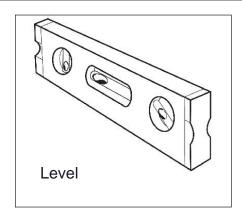
1/25/2017 Page 4 of 10

TOOLS REQUIRED











800-45-ULTRA www.ultra-site.com

1/25/2017 Page 5 of 10

ULTRA SITE PRODUCT SPECIFICATIONS

992-R6 BACKLESS BENCH with TWO PLANTERS

Seat: 3x4 planks are made from a minimum of 96% post-consumer or post-industrial recycled plastic. Contains UV stabilizers to prevent fading.

Frame: Seat support is fabricated from 3/16" angle.

Planters: 2x4 planks are made from a minimum of 96% post-consumer or post-industrial recycled plastic. Contains UV stabilizers to prevent fading.

Frame: 7 gauge. formed steel plate. Bottom plate is 10 gauge. steel.

Frame Coating: TGIC electrostatic powder coated application oven cured, or hot dipped galvanized after fabrication.

Hardware: All fasteners are zinc coated.

Dimensions: 6' bench without back. Seat height is 17". Seat width is 15 ½". Planters are 27" square x 18"tall.

Liner(Not Included - Sold Separately)

Part number: 01-05-0212

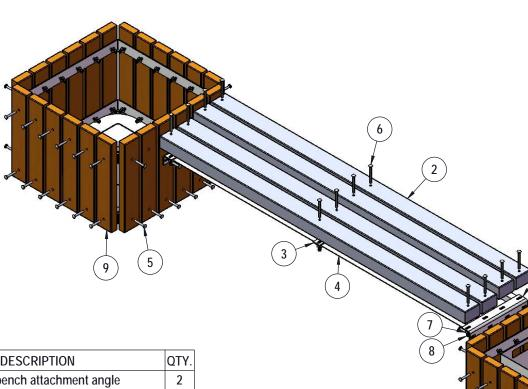
Dimensions: 21-11/16" Diameter x 17" Tall



800-45-ULTRA www.ultra-site.com

1/25/2017 Page 6 of 10

COMPONENTS



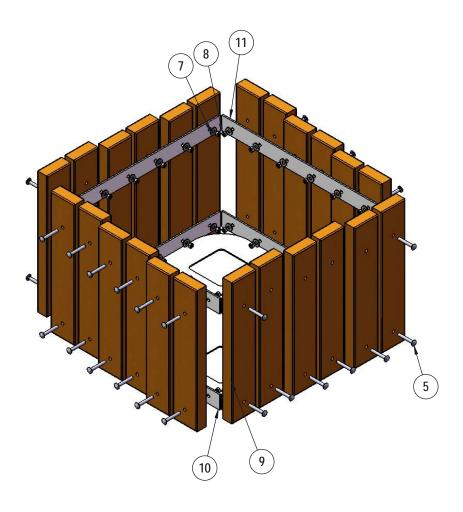
ITEM NO.	PartNo	DESCRIPTION	QTY.
1	P-01-01-0243	planter bench attachment angle	2
2	BRN72-3x4-PB, CDR72-3x4PB, GRN72-3x4-PB, or GRY72-3x4-PB	3 x 4 Brown Recycled Planter Bench Plank (6'), 3 X 4 Cedar Recycled Planter Bench Plank (6'), 3 x 4 Green Recycled Planter Bench Plank (6'), or 3 x 4 Grey Recycled Planter Bench Plank (6')	4
3	P-01-04-0118	952 recycled center angle	1
4	P-01-01-0248	6' Recycled Planter Bench Angle (71 1/2")	2
5	33-06-0006	5/16" x 2 1/4" Carriage Bolt (Zinc)	96
6	33-06-0023	5/16" x 3-1/2" Carriage Bolt (Zinc)	12
7	33-02-0001	5/16" Zinc Plated Washer	108
8	33-01-0001	5/16" Hex Nut (Zinc)	108
9	BRN18-2x4-PL, CDR18-2x4-PL, GRN18-2x4-PL, or GRY18-2x4-PL	2 x 4 Brown Recycled Planter Plank (18"), 2 X 4 Cedar Recycled Planter Plank (18"), 2 x 4 Green Recycled Planter Plank (18"), or 2 x 4 Grey Recycled Planter Plank (18")	48
10	01-05-0090	TR Sq. Planter/Receptacle bottom ring assembly	2
11	01-05-0089	TR Sq. Planter/Receptacle L bracket assembly	2

ultrasite. 800

800-45-ULTRA www.ultra-site.com

1/25/2017 Page 7 of 10

STEP 1

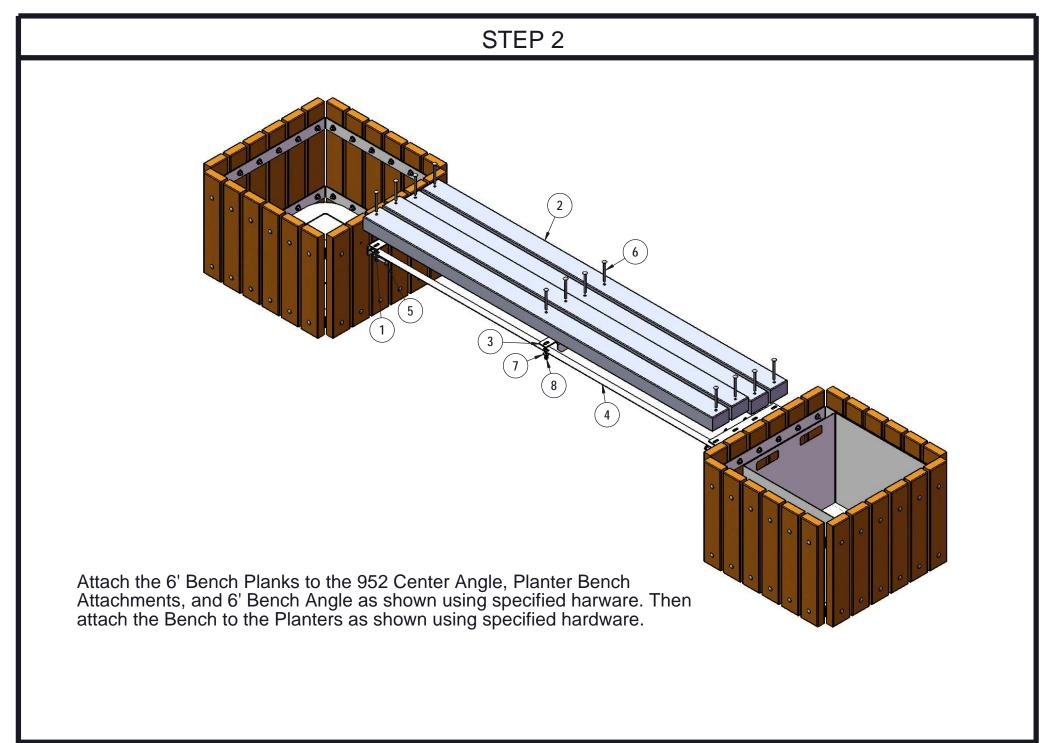


Assemble both Planters by attaching the 18" Recycled Planks to the L Bracket Assembly and the Bottom Ring Assembly using specified hardware. Be sure to leave 4 Planks unbolted at the top on each Planter as shown to attach the Bench.



800-45-ULTRA www.ultra-site.com

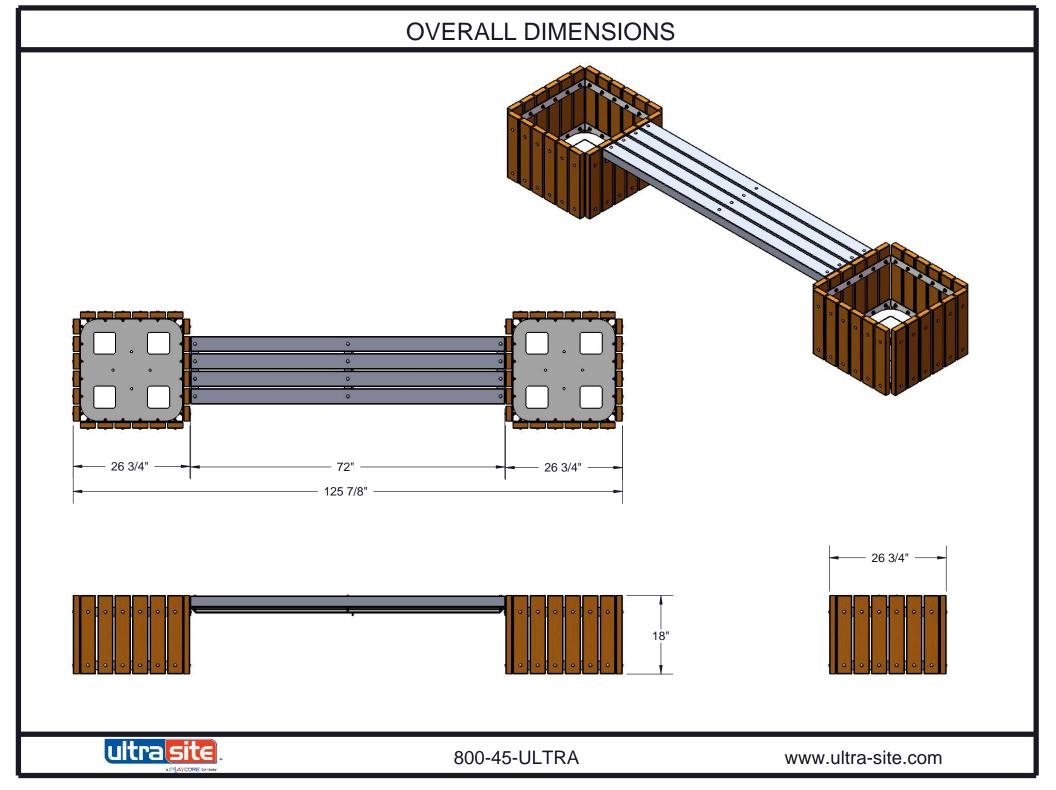
1/25/2017 Page 8 of 10





800-45-ULTRA www.ultra-site.com

1/25/2017 Page 9 of 10



1/25/2017 Page 10 of 10